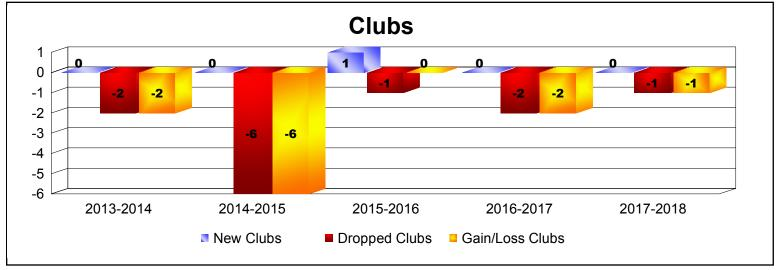
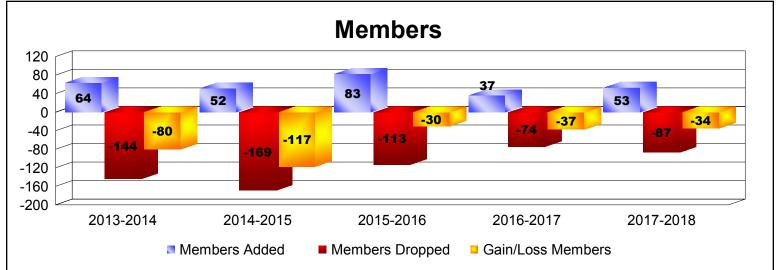
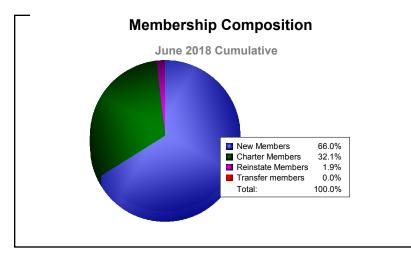
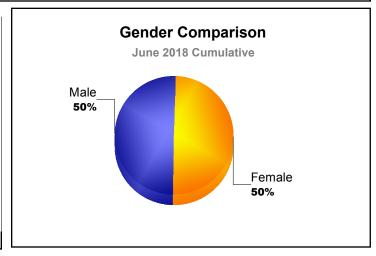
District 130 As of June 2018 Cumulative

Year	New Clubs	Dropped Clubs	Gain/ Loss Clubs	New Members	Charter Members	Reinstate Members	Transfer Members	Total Member Added	Total Members Dropped	Gain/ Loss Members
2013-2014	0	-2	-2	53	9	2	0	64	-144	-80
2014-2015	0	-6	-6	49	1	0	2	52	-169	-117
2015-2016	1	-1	0	52	28	3	0	83	-113	-30
2016-2017	0	-2	-2	35	2	0	0	37	-74	-37
2017-2018	0	-1	-1	35	17	1	0	53	-87	-34
Average	0	-2	-2	45	11	1	0	58	-117	-60









MBR0065 Page 1 of 1 8/27/2018 9:26:26AM